

Some Examples of Real Masonry Structures Modelling by 3D-NSCD Discrete Element Method

Brahim Chetouane, Claude Bohatier, Marc Vinches

► To cite this version:

Brahim Chetouane, Claude Bohatier, Marc Vinches. Some Examples of Real Masonry Structures Modelling by 3D-NSCD Discrete Element Method. ASME 2004 International Design Engineering Technical Conferences and Computers and Information in Engineering Conference, Sep 2004, Salt Lake City, United States. pp.193-200 - Article number 57670, 10.1115/DETC2004-57670. hal-03260481

HAL Id: hal-03260481 https://imt-mines-ales.hal.science/hal-03260481v1

Submitted on 12 Jun2024

HAL is a multi-disciplinary open access archive for the deposit and dissemination of scientific research documents, whether they are published or not. The documents may come from teaching and research institutions in France or abroad, or from public or private research centers. L'archive ouverte pluridisciplinaire **HAL**, est destinée au dépôt et à la diffusion de documents scientifiques de niveau recherche, publiés ou non, émanant des établissements d'enseignement et de recherche français ou étrangers, des laboratoires publics ou privés.

SOME EXAMPLES OF REAL MASONRY STRUCTURES MODELING BY 3D-NSCD DISCRETE ELEMENT METHOD

Brahim CHETOUANE/ Mines School of Alès – CMGD (France) Marc VINCHES/ Mines School of Alès – CMGD (France)

Claude BOHATIER/ University of Montpellier II -LMGC (France) Frédéric DUBOIS/ University of Montpellier II - LMGC (France)

ABSTRACT

The aim of this paper is to provide answers to somequestions of the archaelogists and leaders of cultural heritage agencies in charge of structures affected by structural problems and instabilities : Arles roman aqueduct, and Nîmes roman amphitheatre, both in the South of France.

The modeling is performed with NSCD discrete element method [1] [2]. The 3D geometric decomposition of the two structures is realistic and is obtained by a conversion from (dxf) CAO format to LMGC90 discrete element code which is dealing with the NSCD method [3].

A comparison with continuous modeling shows the unique possibilities of discrete modeling to account for observed failure phenomena on the real structures.

INTRODUCTION

A granular material is a collection of bodies, having their own specific physical properties and mechanical behaviors and interacting with each other according to various contact and friction laws. This paper presents an application of 3D NSCD (Non Smooth Contact Dynamics) method [1][2] due to the pioneering work of J.J. Moreau and M. Jean to the modeling of masonry structures.

NOMENCLATURE

3D masonry modeling, granular materials, contact, friction.

3D ARENES DE NIMES MODELING :

The "Arenes de Nîmes" is a roman amphitheater (cf. figures 1, and 2) in the South of France. Recently, this structure has been subjected to rehabilitation works. The real structure shows local degradation of some stones, in particular the plates of the annular exterior galery, at the first floor (cf. figures 2 and 3). Based on the archaelogical work of M. Fincker [4], a 3D

geometrical model of the complete amphitheatre was performed, reaching a precision level of \pm -10 cm, on the general dimensions of the whole structure, and \pm -3 cm on individual blocks of the structure. To get an order of magnitude of the stresses involved in the structure, its finite element modeling was performed, considering only isotropic linear behavior of the material. This study revealed the presence of traction zones in the plates (figure 4, and 5).

Convinced that the modeling of this essentially discontinuous structure, made of large stone blocks, up to 6 meters long, and 60cm x 60 cm wide, with no mortar, was not realistic using a continuous model, we performed a complete discretization of the upper part of the structure, to analyse it using a discrete model, on the LMGC90 code. We based our analysis of the friction law on the results we obtained in the laboratory , considering a Mohr-Coulomb behaviour with no cohesion, and a friction coefficient of 0.8, between the blocks, and 0.9 between the rock foundation and the first row of building blocks.



Fig. 1 : Nîmes amphitheatre



Fig. 2 : Detail of the exterior first floor galery




Fig. 3 : 3D geometrical model

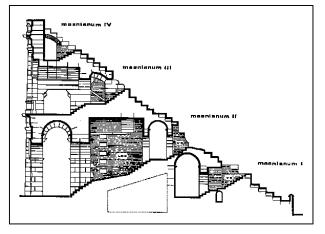


Fig. 4 : Archaelogical data used to check the geometrical model (from [4])

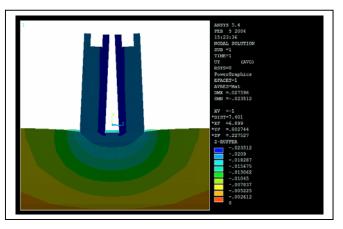


Fig 5 : Vertical displacement, with butress




Fig 6 : Von Mise equivalent stress, witout butress

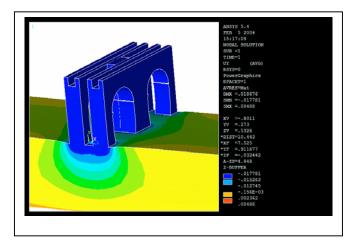


Fig 7 : Vertical displacement, with butress

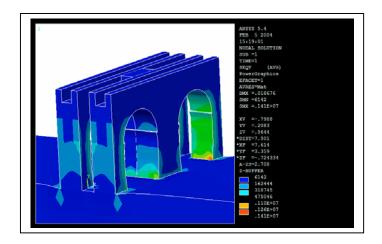


Fig 8 : Von Mises equivalent stress, with butress.

The aqueducts in the Vallon des Arcs on the territory of Fontvielle (10 miles East of the city of Arles) have been subject to several investigations over the last 20 years Ph. LEVEAU et al [5]. Among the different hypothesis formulated by the archaeologist, one was to consider the effect of the construction of the second aqueduct (carrying the water to the Barbegal mills) on the first aqueduct leading the water to Arles. A second hypothesis was the destruction of the aqueducts by an earthquake, indicated by the direction of failure of big sections of the structure toward the South East. It is admitted that the first Arles aqueduct was built using big blocks of stone, without lime mortar between the blocks, then the Barbegal aqueduct was built using smaller blocks and lime and brick mortar. The Arles aqueduct had thento be replaced on the same pilars by a construction made of small blocks of stones, using mortar, and using butresses between the two aqueducts. A synthesis on these aspects is found in Thernot [6].

We decided to model the complete aqueducts using a finite element model., and studied the influence of the butresses, and of the sequence of the construction. A modal analysis was performed on the whole structure i.e. the two complete aqueducts, and this analysis proved to be consistent with the localisation of the failures observed in situ, with the first calculated vibration modes. Then we isolated a section of the aqueducts, and made a comparison between the behaviour of a continuous model, and a discrete model, with the two geometries : with and without butresses.

The mechanical properties of the stones are : density : 1820 kg/m3, Young modulus 16 Gpa, Poisson ratio : 0.24, for the elastic calculations under gravity. The soil characteristics are : Young modulus 50 MPa, Poisson ratio 0.25, density : 1650 kg/m3 . Other calculations were carried out using a Drucker-Prager criterion for the masonry, and an elasto-plastic behaviour of the soil. The results are being processed.

For the discrete model, a friction coefficient of 0.8 was assumed between the stones, and 0.9 between the foundation and the first layer of stones. The base of the foundation was submitted to horizontal periodic speed. The results obtained with the discrete model show a significant difference of behaviour between the two geometries (with and with-out butresses).

ACKNOWLEDGMENTS

This work is a collaboration between the Mechanics and Civil Engineering Laboratory of Montpellier II and "Centre de Matériaux de Grande Diffusion" of the Mines School of Alès.

Much of the geometry identification, and drawing, is due to the works of undergraduate students whose help is acknowledged and appreciated [],[]

REFERENCES

Anna KUENTZ, Adrien TINARRAN : Modélisation informatique des arènes de Nîmes. Projet Long. Ecole des Mines d'Alès, février 2001

Vincent LOUDET, Antoine LOUP : Reconstitution en 3D d'un aqueduc romain et éléments ruinés. Etuide Scientifique. Ecole des Mines d'Alès, février 1999.

[4] Myriam FINCKER : les Amphitéatres d'Arles et Nîmes. Thèse d'Architecture, Université de Provence.,1988.

[6] Robert THERNOT : Synthèse des fouilles sur les aqueducs des Moulins au Vallon des Arcs. Commande de la DRAC PACA. 1999.

[]Elodie DESVAUX , Modwene GANDEL, Cindy HEIBEL : Discrétisation d'une partie des arènes de Nîmes. Projet Long. Ecole des Mines d'Alès, février 2004

[] Caroline ANNARUMA, Dimitri DUBOIS, Elodie DESREZ, Damien LOUIS : Stabilité de structures discontinues en génie civil. Projet Long. Ecole des Mines d'Alès, février 2004